# EU Coalition Explorer

Results of the EU28 Survey on coalition building in the European Union


### Results for Hungary

© ECFR May 2017

Design

Findings

Chapters



### **RETHINK: EUROPE** an initiative of



### STIFTUNG MERCATOR

Preferences

Influence

Partners

Policies

ecfr.eu/eucoalitionexplorer



# Findings Hungary

#### **Coalition Potential**

Ranks 1 to 14 Ranks 15 to 28

#### Country Findings

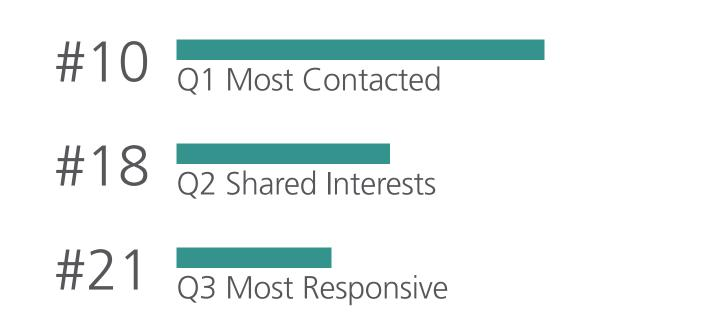
- AT Austria
- BE Belgium
- BG Bulgaria
- HR Croatia
- CY Cyprus
- CZ Czech Rep.
- DK **Denmark**
- EE Estonia
- **FI** Finland
- FR France
- DE Germany
- EL Greece

#### **HU Hungary**

- IE Ireland
- IT Italy
- LV Latvia
- LT Lithuania
- LU Luxembourg
- MT Malta
- **NL** Netherlands
- PL Poland
- PT Portugal
- RO Romania
- SK Slovakia
- SI Slovenia
- ES Spain
- SE Sweden
- UK UK

### Preferences

Hungary ranks overall #17 at Preferences





Hungary ranks overall #22 at Partners

- #16 Q10 Foreign and Development Policy
- #1 Q11 Security and Defense Policy
- **#22** Q12 Economic and Social Policy
- #22 Q13 Fiscal Policy

#### Slovakia Poland Austria Slovakia Slovenia Austria Poland CZ SK Romania Poland AT BG CZ

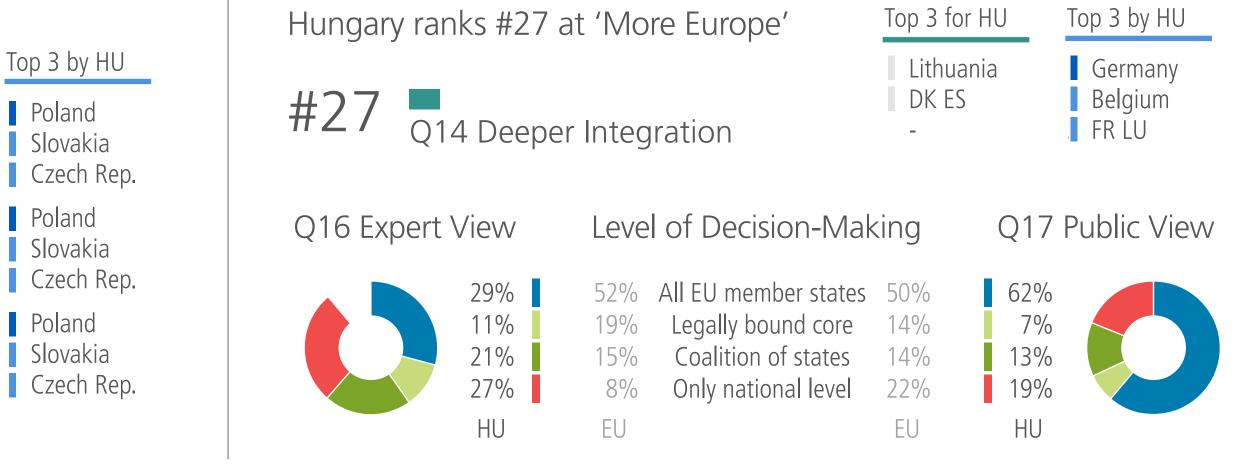
Top 3 for HU

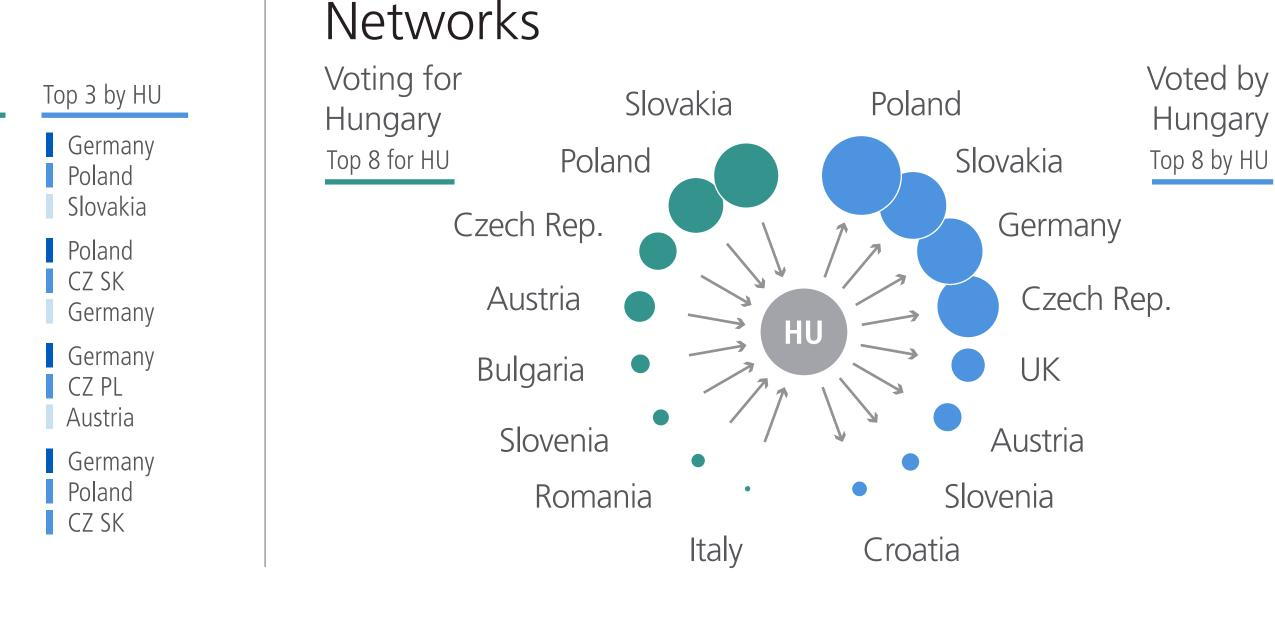
Belgium

Slovakia Poland AT CZ Slovakia Czech Rep. Poland PL SK Bulgaria Austria

Top 3 for HU

### Policies





Preferences

Influence

Partners

Policies

ecfr.eu/eucoalitionexplorer

### Most contacted Votes for Hungary by Hungary

"In your view or experience, which other governments would your own government generally contact first and/or most on EU matters? (select up to five)"

Design

EU Big Six ► Founding Six ►	Affluent Seven ► Southern Seven ► Visegrád Four ►
Austria	Italy 🕨
Belgium	Latvia
Bulgaria	Lithuania
Croatia	Luxembourg
Cyprus	Malta
Czech Rep. 🕨	Netherlands
Denmark 🕨	Poland
Estonia	Portugal
Finland 🕨	Romania
France 🕨	Slovakia
Germany 🕨	Slovenia
Greece	Spain 🕨
Hungary 🕨	Sweden
Ireland	UK 🕨

Preferences Overview

Most Contacted

Shared Interests

Most Responsive

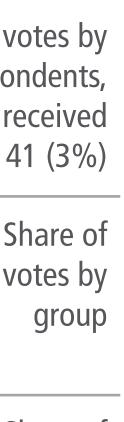
Most Disappointing

Hungary

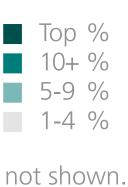
Findings Chapters

Pr€

				Of 135 394 re Hunga	spor
			11% 4% 1%	Visegrád 4 Big 6 Affluent 7	Sł vo
			21% 18% 14% 14% 6% 5% 1% 1%	Slovakia Poland Austria Czech Rep. Bulgaria Slovenia France Italy	SI VC C
			Rounded	results. 0% sha	res n
references Influen	ce Partners	Policies	ecfr.	eu <b>/eucoalit</b> i	ione







### Most contacted Votes for Hungary by Hungary

"In your view or experience, which other governments would your own government generally contact first and/or most on EU matters? (select up to five)"

EU Big Six ► Founding Six ►	Affluent Seven ► Southern Seven ► Visegrád Four ►
Austria	Italy 🕨
Belgium	Latvia
Bulgaria	Lithuania
Croatia	Luxembourg
Cyprus	Malta
Czech Rep. 🕨	Netherlands
Denmark 🕨	Poland
Estonia	Portugal 🕨
Finland 🕨	Romania
France 🕨	Slovakia
Germany 🕨	Slovenia
Greece	Spain 🕨
Hungary ►	Sweden
Ireland	UK 🕨

Preferences Overview

Most Contacted

Shared Interests

Most Responsive

Most Disappointing

Hungary

Design

Findings

Chapters

	Of 98 votes by 29 respondents, Poland received the most: 28
	68%Visegrád 4Share of53%Big 6votes for16%Founding 6group5%Affluent 7group
	29%PolandShare of votes for country21%Slovakiavotes for country16%Germanyout votes8%UK5%Austria2%Croatia
	<ul> <li>Top %</li> <li>10+ %</li> <li>5-9 %</li> <li>1-4 %</li> <li>Rounded results. 0% shares not shown.</li> </ul>
Preferences Influence Partners Policies	s ecfr.eu <b>/eucoalitionexplorer</b>







### Shared Interests Votes for Hungary by Hungary

"In your view or experience, which other EU member states generally share many of your own country's interests and preferences on EU policies? (select up to five)"

EU Big Six ► Founding Six ►	Affluent Seven ► Southern Seven ► Visegrád Four ►
Austria	Italy 🕨
Belgium	Latvia
Bulgaria	Lithuania
Croatia	Luxembourg
Cyprus	Malta
Czech Rep. 🕨	Netherlands 🕨
Denmark 🕨	Poland
Estonia	Portugal 🕨
Finland 🕨	Romania
France 🕨	Slovakia
Germany 🕨	Slovenia
Greece	Spain 🕨
Hungary ►	Sweden
Ireland	UK 🕨

**Preferences Overview** Most Contacted Shared Interests Most Responsive

Most Disappointing

Hungary

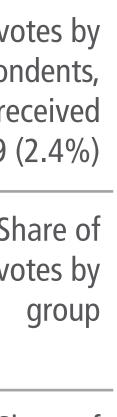
Findings

Design

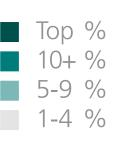
Chapters

Pre

	Of 1594 votes by 406 respondents, Hungary received 39 (2.4%)		
	9% Visegrád 4 Share 3% Big 6 votes 1% Affluent 7 gro	by	
	24%SlovakiaShare15%Czech Rep.votes13%Polandcount5%Austriacount4%Romania3%Bulgaria2%UK1%Denmark1%Italy	by	
	<b>1</b> 0- <b>5</b> -9	0 % + % 9 % 4 %	
	Rounded results. 0% shares not sh		
references Influence Partners Policies	ecfr.eu/ <b>eucoalitionexp</b>	lorer	







### Shared Interests Votes for Hungary by Hungary

"In your view or experience, which other EU member states generally share many of your own country's interests and preferences on EU policies? (select up to five)"

Affluent Seven ► Southern Seven ► Visegrád Four ►
Italy 🕨
Latvia
Lithuania
Luxembourg
Malta
Netherlands 🕨
Poland
Portugal 🕨
Romania
Slovakia
Slovenia
Spain 🕨
Sweden
UK 🕨

**Preferences Overview** Most Contacted Shared Interests Most Responsive

Most Disappointing

 $\leq$ 

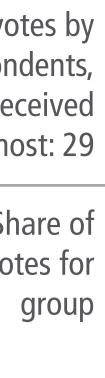
Hungary

Findings

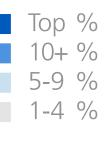
Design

Chapters

			Of 119 votes by 31 respondents, Poland received the most: 29		
				67% Visegrád 4 36% Big 6 7% Affluent 7 4% Founding 6	Share of votes for group
				24%Poland22%Slovakia21%Czech Rep.8%UK6%Romania4%Austria3%Bulgaria3%Germany3%Slovenia1%Denmark1%Finland1%Netherlands	Share of votes for country
					Top % 10+ % 5-9 % 1-4 %
references	Influence	Partners	Policies	Rounded results. 0% s ecfr.eu/eucoa	







### Most Responsive Votes for Hungary

"In your view or experience, which other governments or EU member states have shown to be most responsive or are easiest to work with? (select up to five)"

Design

EU Big Six ► Founding Six ►	Affluent Seven ► Southern Seven ► Visegrád Four ►
Austria	Italy 🕨
Belgium	Latvia
Bulgaria	Lithuania
Croatia	Luxembourg
Cyprus	Malta
Czech Rep. 🕨	Netherlands
Denmark 🕨	Poland ►
Estonia	Portugal
Finland 🕨	Romania
France 🕨	Slovakia
Germany 🕨	Slovenia
Greece	Spain 🕨
Hungary ►	Sweden
Ireland	UK 🕨

**Preferences Overview** Most Contacted

Shared Interests

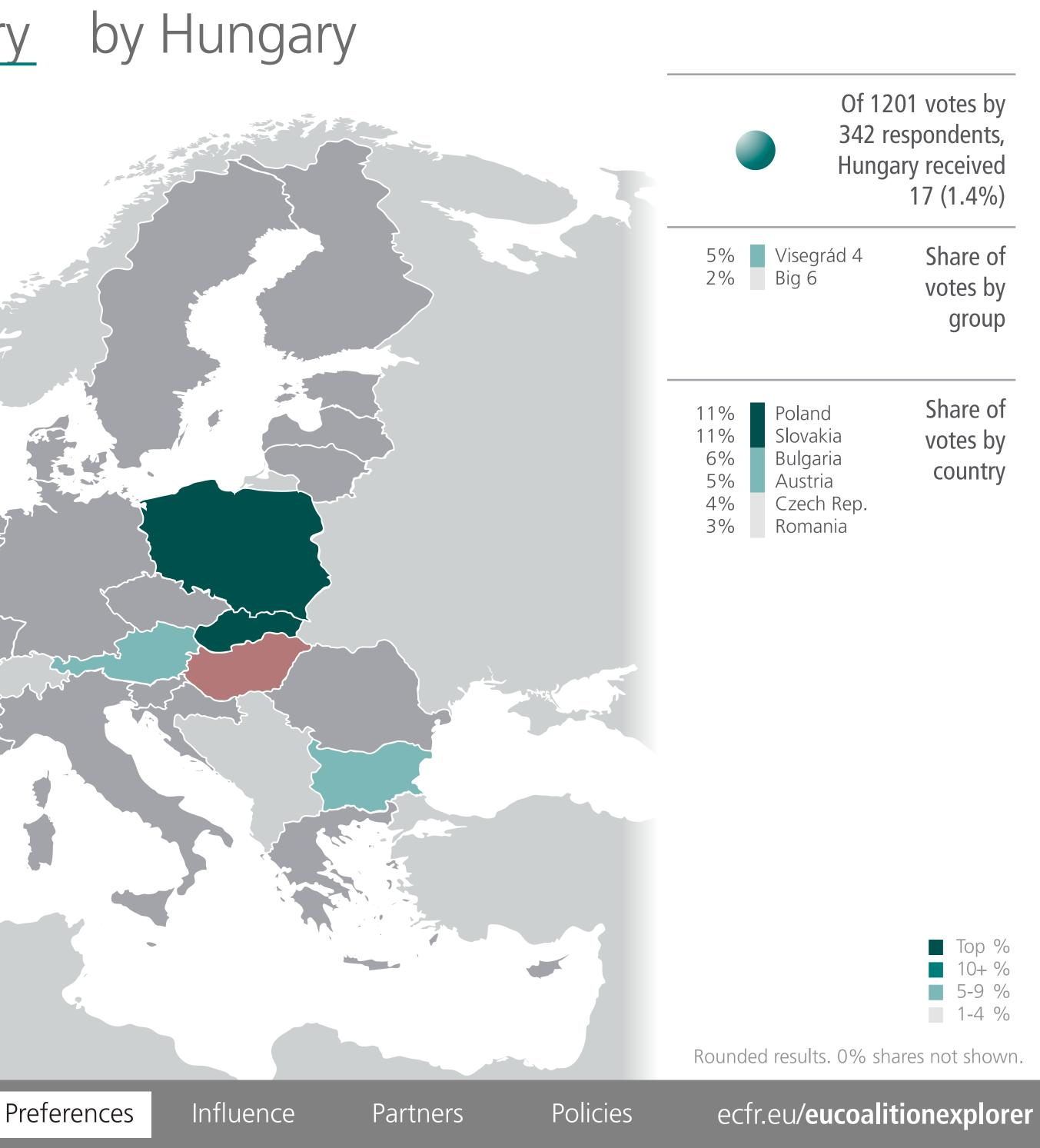
Most Responsive

Most Disappointing

Hungary

Chapters

Findings



## Most Responsive Votes for Hungary by Hungary

"In your view or experience, which other governments or EU member states have shown to be most responsive or are easiest to work with? (select up to five)"

EU Big Six ► Founding Six ►	Affluent Seven ► Southern Seven ► Visegrád Four ►
Austria	Italy 🕨
Belgium	Latvia
Bulgaria	Lithuania
Croatia	Luxembourg
Cyprus	Malta
Czech Rep. 🕨	Netherlands
Denmark 🕨	Poland ►
Estonia	Portugal
Finland 🕨	Romania
France 🕨	Slovakia
Germany 🕨	Slovenia
Greece	Spain 🕨
Hungary 🕨	Sweden
Ireland	UK 🕨

**Preferences Overview** Most Contacted

Shared Interests

Most Responsive

Most Disappointing

Hungary

Chapters

Findings


Design

Pre

			Of 93 votes by 25 respondents, Poland received the most: 20		
			56% 43% 15% 11% 1%	Visegrád 4 Big 6 Founding 6 Affluent 7 Southern 7	Share of votes for group
			22% 20% 14% 11% 10% 6% 2% 2% 2% 2% 1% 1% 1% 1% 1%	Poland Slovakia Czech Rep. Germany UK Austria Slovenia Estonia Netherlands Romania Belgium Croatia Finland France Ireland Latvia	Share of votes for country
					Top % 10+ % 5-9 % 1-4 %
Preferences Influence	Partners	Policies		d results. 0% sha .eu/ <b>eucoalit</b>	







## **Most Disappointing** Votes for Hungary

"In your view or experience, which other governments or EU member states have disappointed your own government? (select up to five)"

EU Big Six ► Founding Six ►	Affluent Seven ► Southern Seven ► Visegrád Four ►
Austria	Italy 🕨
Belgium	Latvia
Bulgaria	Lithuania
Croatia	Luxembourg
Cyprus	Malta
Czech Rep. 🕨	Netherlands 🕨
Denmark 🕨	Poland
Estonia	Portugal 🕨
Finland 🕨	Romania
France 🕨	Slovakia
Germany 🕨	Slovenia
Greece	Spain 🕨
Hungary 🕨	Sweden
Ireland	UK 🕨

**Preferences Overview** Most Contacted Shared Interests Most Responsive Most Disappointing

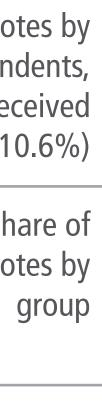
Hungary


Findings

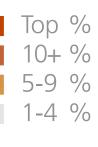
Design

Chapters

jary k	by Hung	ary				
					326 re Hunga	23 votes by spondents, ry received 19 (10.6%)
				15% 15% 10% 9% 3%	Affluent 7 Founding 6 Big 6 Southern 7 Visegrád 4	Share of votes by group
				33% 30% 22% 21% 19% 18% 17% 15% 14% 14% 13% 13% 13% 11% 10% 10% 9% 9% 5% 5% 5% 5% 5%	Croatia Romania Latvia Finland Belgium Netherlands Germany Sweden Slovenia Austria Ireland Estonia France Italy Malta Lithuania Luxembourg Denmark UK Czech Rep. Spain Bulgaria Greece Portugal Poland	Share of votes by country
				Rounde	ed results. 0% sha	res not shown.
Preferences	Influence	Partners	Policies	ecf	r.eu <b>/eucoalit</b>	ionexplorer







# Most Disappointing Votes for Hungary by Hungary

"In your view or experience, which other governments or EU member states have disappointed your own government? (select up to five)"

EU Big Six ► Founding Six ►	Affluent Seven ► Southern Seven ► Visegrád Four ►
Austria	Italy 🕨
Belgium	Latvia
Bulgaria	Lithuania
Croatia	Luxembourg
Cyprus	Malta
Czech Rep. 🕨	Netherlands 🕨
Denmark 🕨	Poland 🕨
Estonia	Portugal 🕨
Finland 🕨	Romania
France 🕨	Slovakia
Germany ►	Slovenia
Greece	Spain 🕨
Hungary ►	Sweden
Ireland	UK 🕨

**Preferences Overview** Most Contacted Shared Interests Most Responsive Most Disappointing

 $\leq$ 

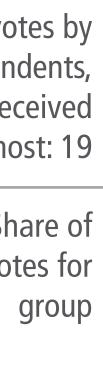
Design


Findings


Chapters

Pr

			Of 96 votes by 26 respondents, Germany received the most: 19		
			54% 43% 39% 22% 2%	Founding 6 Affluent 7 Big 6 Southern 7 Visegrád 4	Share of votes for group
			20% 13% 13% 8% 7% 6% 5% 4% 2% 2% 2% 1% 1% 1% 1%	Germany Austria France Luxembourg Sweden Netherlands Romania Greece Croatia Italy Belgium Denmark Finland Bulgaria Czech Rep. Poland Slovenia UK	Share of votes for country
					Top % 10+ % 5-9 % 1-4 %
Preferences Influence	Partners	Policies		d results. 0% sha r.eu <b>/eucoalit</b>	







# Big Six Overall EU Policy Ranking by Hungary

"Based on your view or experience, please rank the six large EU member states according to their overall influence on EU policy over the past five years. (first rank being the most influential)"

EU Big Six Founding Six	Affluent Seven Southern Seven Visegrád Four
Austria	Italy
Belgium	Latvia
Bulgaria	Lithuania
Croatia	Luxembourg
Cyprus	Malta
Czech Rep.	Netherlands
Denmark	Poland
Estonia	Portugal
Finland	Romania
France	Slovakia
Germany	Slovenia
Greece	Spain
Hungary	Sweden
Ireland	UK


Influence Overview

Big Six Overall EU Policy

**Big Six Fiscal Policy** Big Six Foreign and Security Policy Affluent Seven **Other Countries** 



#### Fourth Rank



Number of respondents: 27. Size of rectangles corresponds with respondents' respective rankings. Countries with equal values are sorted from A-Z.

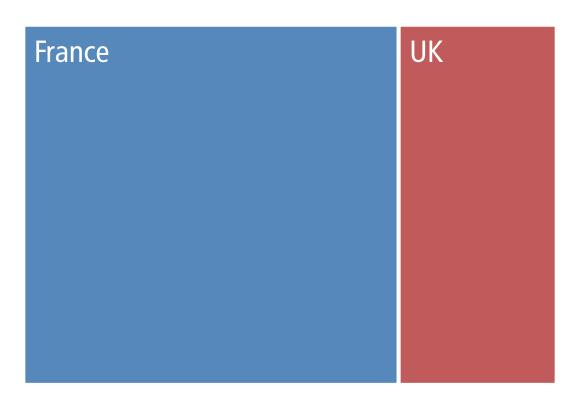
Partners

Hungary

Design

Preferences

### Second Rank

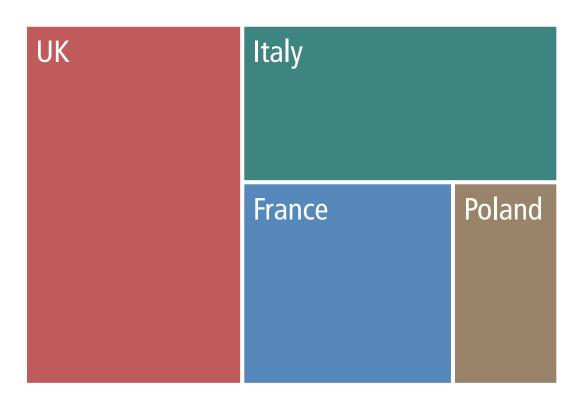


### Fifth Rank

Spain	Poland
	Italy

Influence

### Third Rank



### Sixth Rank

Policies

Spain	Poland
	UK







# Big Six Fiscal Policy Ranking by Hungary

"Please rank the six large EU member states according to their influence on EU fiscal policy over the past five years. (first rank being the most influential)"

EU Big Six Founding Six	Affluent Seven Southern Seven Visegrád Four
Austria	Italy
Belgium	Latvia
Bulgaria	Lithuania
Croatia	Luxembourg
Cyprus	Malta
Czech Rep.	Netherlands
Denmark	Poland
Estonia	Portugal
Finland	Romania
France	Slovakia
Germany	Slovenia
Greece	Spain
Hungary	Sweden
Ireland	UK

Influence Overview Big Six Overall EU Policy **Big Six Fiscal Policy** Big Six Foreign and Security Policy

Affluent Seven Other Countries

Hungary

# First Rank Germany

#### Fourth Rank

Findings

Design

Italy	Spain
	Poland
	UK

Chapters

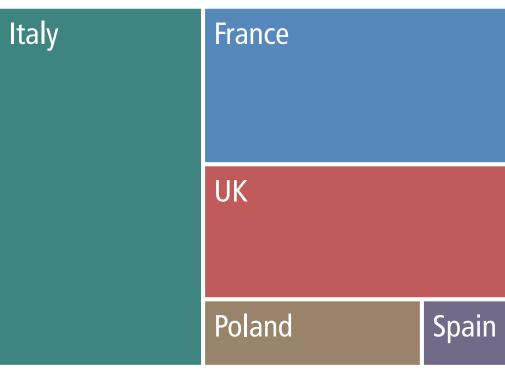
Number of respondents: 26. Size of rectangles corresponds with respondents' respective rankings. Countries with equal values are sorted from A-Z.

Partners

### Second Rank

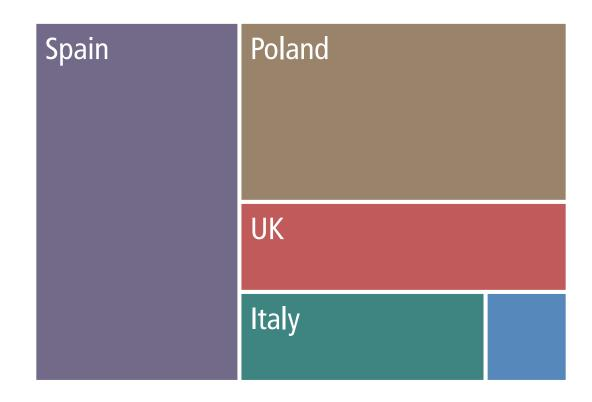


#### Third Rank



#### Fifth Rank

Preferences



Influence

#### Sixth Rank

Policies

Poland	Spain	
	UK	
	Germany	Italy









# Big Six Foreign and Security Policy Ranking by Hungary

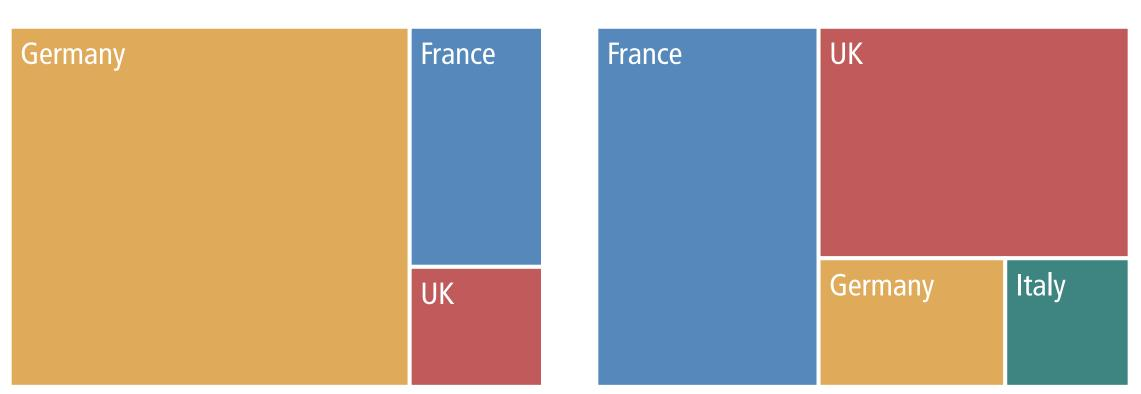
#### "Please rank the six large EU member states according to their influence on EU foreign, security and defence policy over the past five years. (first rank being the most influential)"

EU Big Six Founding Six	Affluent Seven Southern Seven Visegrád Four
Austria	Italy
Belgium	Latvia
Bulgaria	Lithuania
Croatia	Luxembourg
Cyprus	Malta
Czech Rep.	Netherlands
Denmark	Poland
Estonia	Portugal
Finland	Romania
France	Slovakia
Germany	Slovenia
Greece	Spain
Hungary	Sweden
Ireland	UK

Influence Overview Big Six Overall EU Policy **Big Six Fiscal Policy** Big Six Foreign and Security Policy Affluent Seven

#### Other Countries

#### First Rank



#### Fourth Rank

Italy	Poland	
	Spain	
	France	
	Germany	UK

Number of respondents: 24. Size of rectangles corresponds with respondents' respective rankings. Countries with equal values are sorted from A-Z.

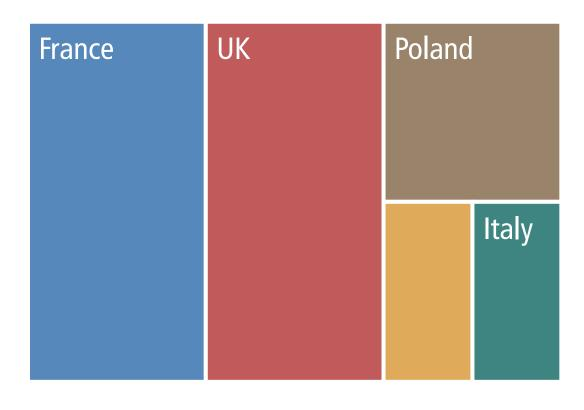
Design

### Fifth Rank

Second Rank

Italy	Spain	
	Poland	UK

### Third Rank



### Sixth Rank

UK

Preferences

Influence

Partners

Policies

ecfr.eu/eucoalitionexplorer





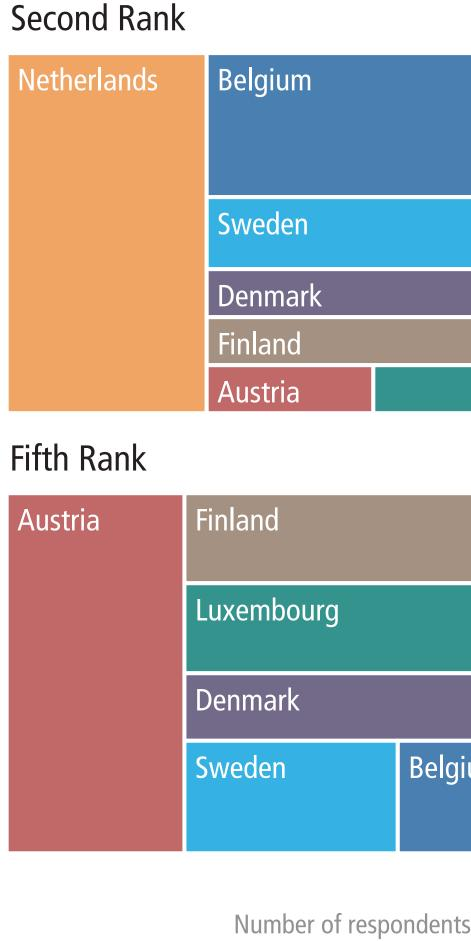


### Affluent Seven Ranking by Hungary

"Based on your view or experience, please rank the list of affluent seven EU member states according to their overall influence on EU policy over the past five years. (first rank being the most influential)"

EU Big Six Founding Six	Affluent Seven Southern Seven Visegrád Four
Austria	Italy
Belgium	Latvia
Bulgaria	Lithuania
Croatia	Luxembourg
Cyprus	Malta
Czech Rep.	Netherlands
Denmark	Poland
Estonia	Portugal
Finland	Romania
France	Slovakia
Germany	Slovenia
Greece	Spain
Hungary	Sweden
Ireland	UK

Influence Overview Big Six Overall EU Policy Big Six Fiscal Policy Big Six Foreign and Security Policy Affluent Seven Other Countries



Chapters

ТУ У			Fi	rst Rank	Netherland	s	Belgium	
							Sweden	
							Luxembour	g
							Austria	Finland
	Third Rar	nk			Fourth Ra	nk		
	Austria	Denmark	Luxembourg		Denmark	Sweden	Belgium	
			Sweden Belgium				Finland	
			Netherlands				Austria	
	Sixth Rar	ık			Seventh R	Rank		
	Finland	Au	ıstria		Finland	Luxem	oourg	
		De	enmark			Belgiur	n	
		Ве	lgium			Denma	rk	
ium			Swe	den		Swede	n	Austria

Number of respondents: 24. Size of rectangles corresponds with respondents' respective rankings. Countries with equal values are sorted from A-Z.

Preferences

Influence

Partners

Policies











ecfr.eu/eucoalitionexplorer

### Foreign and Development Policy Votes for Hungary by Hungary

"Which other EU member states would your government see as essential partners in Foreign and Development Policy?"

EU Big Six ► Founding Six ►	Affluent Seven ► Southern Seven ► Visegrád Four ►
Austria	Italy 🕨
Belgium	Latvia
Bulgaria	Lithuania
Croatia	Luxembourg
Cyprus	Malta
Czech Rep. 🕨	Netherlands 🕨
Denmark 🕨	Poland
Estonia	Portugal 🕨
Finland 🕨	Romania
France 🕨	Slovakia
Germany ►	Slovenia
Greece	Spain 🕨
Hungary 🕨	Sweden
Ireland	UK 🕨

Partners Overview

Foreign and Development Policy

Security and Defense Policy Economic and Social Policy Fiscal Policy

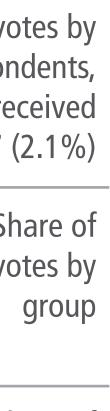
Hungary

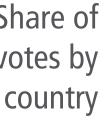
Findings

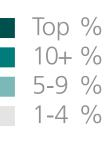
Design

Chapters

	285 re	56 votes by espondents, ary received 37 (2.1%)
	5% Visegrád 4 2% Big 6 1% Affluent 7 1% Founding 6 1% Southern 7	Share of votes by group
	13%Slovakia9%Poland8%Austria7%Czech Rep.7%Slovenia4%Bulgaria4%Romania2%Belgium2%Italy2%Spain1%Netherlands	Share of votes by country
		Top % 10+ % 5-9 % 1-4 %
Preferences Influence Partners Policies	Rounded results. 0% sha ecfr.eu/eucoalit	







### **Foreign and Development Policy** Votes for Hungary by Hungary

"Which other EU member states would your government see as essential partners in Foreign and Development Policy?"

EU Big Six ► Founding Six ►	Affluent Seven ► Southern Seven ► Visegrád Four ►
Austria	Italy 🕨
Belgium	Latvia
Bulgaria	Lithuania
Croatia	Luxembourg
Cyprus	Malta
Czech Rep. 🕨	Netherlands 🕨
Denmark 🕨	Poland
Estonia	Portugal 🕨
Finland 🕨	Romania
France 🕨	Slovakia
Germany 🕨	Slovenia
Greece	Spain 🕨
Hungary 🕨	Sweden
Ireland	UK 🕨

Partners Overview

Foreign and Development Policy

Security and Defense Policy Economic and Social Policy Fiscal Policy

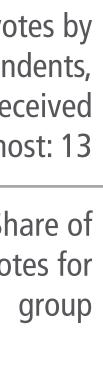
Hungary

Findings

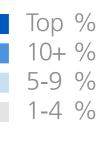
Design

Chapters

					22 re Germa	22 votes by espondents, ny received ne most: 13
				35% 27% 23% 21% 10%	Big 6 Visegrád 4 Founding 6 Affluent 7 Southern 7	Share of votes for group
				11% 10% 9% 8% 7% 6% 4% 3% 3% 3% 3% 3% 2% 2% 2% 2% 2% 2% 2% 2% 2% 2% 2% 2% 1% 1% 1% 1%	Germany Poland Slovakia Czech Rep. UK Austria Slovenia Croatia Belgium Finland France Netherlands Bulgaria Denmark Estonia Ireland Latvia Lithuania Luxembourg Romania Spain Sweden Cyprus Greece Italy Malta Portugal	Share of votes for country
				Rounde	d results. 0% sha	ares not shown.
Preferences	Influence	Partners	Policies	ecfi	r.eu <b>/eucoalit</b>	ionexplorer







# Security and Defense Policy Votes for Hungary by Hungary

"Which other EU member states would your government see as essential partners in Security and Defense Policy?"

EU Big Six ► Founding Six ►	Affluent Seven ► Southern Seven ► Visegrád Four ►
Austria	Italy 🕨
Belgium	Latvia
Bulgaria	Lithuania
Croatia	Luxembourg
Cyprus	Malta
Czech Rep. 🕨	Netherlands
Denmark 🕨	Poland
Estonia	Portugal 🕨
Finland 🕨	Romania
France 🕨	Slovakia
Germany 🕨	Slovenia
Greece	Spain 🕨
Hungary 🕨	Sweden
Ireland	UK 🕨


Partners Overview Foreign and Development Policy Security and Defense Policy Economic and Social Policy Fiscal Policy

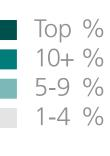
Design

Findings

				285 re	52 votes by spondents, ry received 38 (2.3%)	
				4% 2% 2% 1% 1%	Visegrád 4 Affluent 7 Big 6 Founding 6 Southern 7	Share of votes by group
				20% 13% 11% 7% 6% 6% 4% 3% 2% 2% 2% 2%	Slovakia Slovenia Austria Poland Croatia Romania Czech Rep. Ireland Italy Bulgaria Denmark Netherlands Spain	Share of votes by country
				Dervede		5-9 % 1-4 %
					ed results. 0% sha	
Preferences	Influence	Partners	Policies	ecf	r.eu/ <b>eucoalit</b>	ionexplorer







### Security and Defense Policy Votes for Hungary by Hungary

"Which other EU member states would your government see as essential partners in Security and Defense Policy?"

EU Big Six ► Founding Six ►	Affluent Seven ► Southern Seven ► Visegrád Four ►
Austria	Italy 🕨
Belgium	Latvia
Bulgaria	Lithuania
Croatia	Luxembourg
Cyprus	Malta
Czech Rep. 🕨	Netherlands
Denmark 🕨	Poland
Estonia	Portugal 🕨
Finland ►	Romania
France 🕨	Slovakia
Germany 🕨	Slovenia
Greece	Spain 🕨
Hungary ►	Sweden
Ireland	UK 🕨

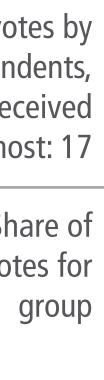
Partners Overview Foreign and Development Policy Security and Defense Policy Economic and Social Policy Fiscal Policy

Design

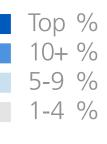
Findings

Chapters

					22 re Polai	30 votes by spondents, nd received ne most: 17
				38% 33% 15% 11% 10%	Visegrád 4 Big 6 Founding 6 Southern 7 Affluent 7	Share of votes for group
				13% 12% 9% 5% 5% 5% 4% 4% 3% 3% 3% 3% 3% 3% 2% 2% 2% 2% 2% 2% 2% 1% 1% 1% 1% 1%	Poland Czech Rep. Slovakia Germany Austria Croatia Slovenia UK Latvia Lithuania Bulgaria Estonia France Romania Cyprus Greece Italy Sweden Denmark Finland Malta Netherlands Portugal Spain	Share of votes for country
references In <sup>.</sup>	fluence	Partners	Policies			
		r ai li le i S	Folicies	ech	r.eu/ <b>eucoalit</b>	ionexplore







### **Economic and Social Policy** Votes for Hungary by Hungary

"Which other EU member states would your government see as essential partners in Economic and Social Policy?"

EU Big Six ► Founding Six ►	Affluent Seven ► Southern Seven ► Visegrád Four ►
Austria	Italy 🕨
Belgium	Latvia
Bulgaria	Lithuania
Croatia	Luxembourg
Cyprus	Malta
Czech Rep. 🕨	Netherlands
Denmark 🕨	Poland
Estonia	Portugal 🕨
Finland 🕨	Romania
France 🕨	Slovakia
Germany 🕨	Slovenia
Greece	Spain 🕨
Hungary ►	Sweden
Ireland	UK 🕨

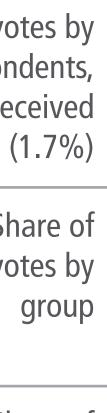
Partners Overview Foreign and Development Policy Security and Defense Policy Economic and Social Policy Fiscal Policy


Chapters

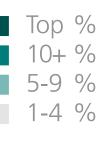
Design

Findings

nungary by	ΠUNG	ary			
				<b>279 re</b>	67 votes by espondents, ary received 27 (1.7%)
			5% 2% 1% 1% 1%	Visegrád 4 Big 6 Affluent 7 Founding 6 Southern 7	Share of votes by group
			10% 9% 5% 4% 2% 2% 1% 1%	Poland Czech Rep. Slovakia Romania Bulgaria Belgium Italy Lithuania Germany Netherlands Spain	Share of votes by country
			Rounde	ed results. 0% sha	<ul> <li>Top %</li> <li>10+ %</li> <li>5-9 %</li> <li>1-4 %</li> <li>ares not shown.</li> </ul>
Preferences Influence	Partners	Policies		r.eu/ <b>eucoalit</b>	







### **Economic and Social Policy** Votes for Hungary by Hungary

"Which other EU member states would your government see as essential partners in Economic and Social Policy?"

EU Big Six ► Founding Six ►	Affluent Seven ► Southern Seven ► Visegrád Four ►
Austria	Italy 🕨
Belgium	Latvia
Bulgaria	Lithuania
Croatia	Luxembourg
Cyprus	Malta
Czech Rep. 🕨	Netherlands 🕨
Denmark 🕨	Poland
Estonia	Portugal 🕨
Finland 🕨	Romania
France 🕨	Slovakia
Germany 🕨	Slovenia
Greece	Spain 🕨
Hungary 🕨	Sweden
Ireland	UK 🕨

Partners Overview Foreign and Development Policy Security and Defense Policy Economic and Social Policy Fiscal Policy

Hungary

Chapters

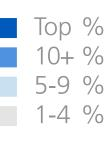
Findings

Design

					20 re Germai	04 votes by spondents, ny received ne most: 12
				32% 26% 21% 20% 10%	Big 6 Visegrád 4 Founding 6 Affluent 7 Southern 7	Share of votes for group
				12% 10% 10% 8% 7% 6% 4% 3% 3% 3% 3% 3% 3% 3% 2% 2% 2% 2% 2% 2% 2% 2% 2% 2% 2% 2% 2% 1% 1%	Germany Czech Rep. Poland Austria Slovakia Croatia UK Slovenia Bulgaria Ireland Latvia Romania Sweden Belgium Denmark Estonia Finland France Italy Lithuania Luxembourg Malta Netherlands Portugal Cyprus Spain	Share of votes for country
				Roundeo	d results. 0% sha	res not shown.
references	Influence	Partners	Policies	ecfr	.eu/ <b>eucoalit</b>	ionexplore







# Fiscal Policy Votes for Hungary by Hungary

"Which other EU member states would your government see as essential partners in Fiscal Policy?"

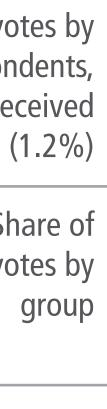
EU Big Six ► Founding Six ►	Affluent Seven ► Southern Seven ► Visegrád Four ►
Austria	Italy 🕨
Belgium	Latvia
Bulgaria	Lithuania
Croatia	Luxembourg
Cyprus	Malta
Czech Rep. 🕨	Netherlands 🕨
Denmark 🕨	Poland 🕨
Estonia	Portugal 🕨
Finland 🕨	Romania
France 🕨	Slovakia
Germany ►	Slovenia
Greece	Spain 🕨
Hungary 🕨	Sweden
Ireland	UK 🕨

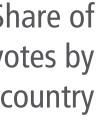
Partners Overview Foreign and Development Policy Security and Defense Policy Economic and Social Policy **Fiscal Policy** 

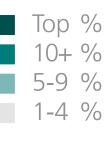
Chapters

Findings

				279 resp Hungary	votes by pondents, received 4 (1.2%)
			2% Big 6 1% Afflu 1% Foun	grád 4 Jent 7 Iding 6 hern 7	Share of votes by group
			2% Belgi 1% Italy	ria aria h Rep. um erlands	Share of votes by country
			Rounded resul	ts. 0% share	<ul> <li>Top %</li> <li>10+ %</li> <li>5-9 %</li> <li>1-4 %</li> <li>s not shown.</li> </ul>
Preferences Influence	Partners	Policies	ecfr.eu/e	eucoalitic	onexplorer







### Fiscal Policy Votes for Hungary by Hungary

"Which other EU member states would your government see as essential partners in Fiscal Policy?"

EU Big Six ► Founding Six ►	Affluent Seven ► Southern Seven ► Visegrád Four ►
Austria	Italy 🕨
Belgium	Latvia
Bulgaria	Lithuania
Croatia	Luxembourg
Cyprus	Malta
Czech Rep. 🕨	Netherlands 🕨
Denmark 🕨	Poland
Estonia	Portugal 🕨
Finland 🕨	Romania
France 🕨	Slovakia
Germany 🕨	Slovenia
Greece	Spain 🕨
Hungary ►	Sweden
Ireland	UK 🕨

Partners Overview Foreign and Development Policy Security and Defense Policy Economic and Social Policy **Fiscal Policy** 

Hungary

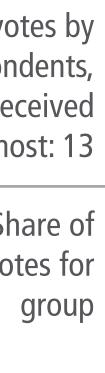
 $\leq$ 

Findings

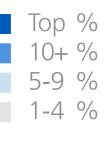
Design

Chapters

			20 re Germa	60 votes by espondents, ny received ne most: 13
		42% 32% 25% 13% 5%	Big 6 Visegrád 4 Founding 6 Affluent 7 Southern 7	Share of votes for group
		22% 12% 10% 7% 5% 3% 3% 3% 3% 3% 2% 2% 2% 2% 2% 2% 2% 2% 2%	Germany Poland Czech Rep. Slovakia UK Austria Denmark Estonia Finland Latvia Lithuania Croatia Cyprus Greece Ireland Italy Netherlands Romania Slovenia	Share of votes for country
		Poundo	ed results. 0% sha	<ul> <li>Top %</li> <li>10+ %</li> <li>5-9 %</li> <li>1-4 %</li> </ul>
Preferences Influence Partners	Policies		r.eu/ <b>eucoalit</b>	







### **Commitment to Deeper Integration** Votes for Hungary by Hungary

"In your opinion, which EU member states are committed to deeper integration or 'more Europe'?"

EU	Affluent Seven ►
Big Six ►	Southern Seven ►
Founding Six ►	Visegrád Four ►
Austria	Italy ►
Belgium	Latvia
Bulgaria	Lithuania
Croatia	Luxembourg
Cyprus	Malta
Czech Rep. ►	Netherlands ►
Denmark ►	Poland ►
Estonia	Portugal ►
Finland ►	Romania
France ►	Slovakia
Germany ►	Slovenia
Greece	Spain ►
Hungary ►	Sweden
Ireland	UK ►

Policies Overview

Commitment to Deeper Integration

Importance of Coalitions

Hungary

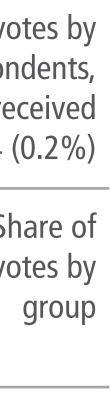
Preferred Actor Level

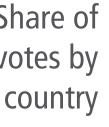
Preferred Actor Level (Public View)


Findings

Design

	Of 2046 votes by 348 respondents, Hungary received 4 (0.2%)		
	Share of votes by group		
	2%LithuaniaShare of1%Denmarkvotes by1%Spaincountry		
	■ Top % ■ 10+ % ■ 5-9 % ■ 1-4 %		
	Rounded results. 0% shares not shown.		
Preferences Influence Partners Policies	ecfr.eu/ <b>eucoalitionexplorer</b>		







### **Commitment to Deeper Integration** Votes for Hungary by Hungary

"In your opinion, which EU member states are committed to deeper integration or 'more Europe'?"

EU	Affluent Seven ►
Big Six ►	Southern Seven ►
Founding Six ►	Visegrád Four ►
Austria	Italy ►
Belgium	Latvia
Bulgaria	Lithuania
Croatia	Luxembourg
Cyprus	Malta
Czech Rep. ►	Netherlands ►
Denmark ►	Poland ►
Estonia	Portugal ►
Finland ►	Romania
France ►	Slovakia
Germany ►	Slovenia
Greece	Spain ►
Hungary ►	Sweden
Ireland	UK ►

Policies Overview

Commitment to Deeper Integration

Importance of Coalitions

Hungary

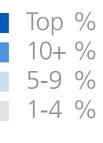
Preferred Actor Level

Preferred Actor Level (Public View)

		26 re Germa	54 votes by espondents, ny received ne most: 23
	69% 42% 38% 28% 1%	Founding 6 Affluent 7 Big 6 Southern 7 Visegrád 4	Share of votes for group
	$   \begin{array}{c}     15\% \\     13\% \\     12\% \\     12\% \\     10\% \\     4\% \\     4\% \\     3\% \\     3\% \\     3\% \\     3\% \\     3\% \\     3\% \\     3\% \\     3\% \\     3\% \\     1\% \\     1\% \\     1\% \\     1\% \\     1\% \\     1\% \\     1\% \\     1\% \\     1\% \\     1\% \\     1\% \\     1\% \\     1\% \\     1\% \\     1\% \\     1\% \\     1\% \\     1\% \\     1\% \\     1\% \\     1\% \\     1\% \\     1\% \\     1\% \\     1\% \\     1\% \\     1\% \\     1\% \\     1\% \\     1\% \\     1\% \\     1\% \\     1\% \\     1\% \\     1\% \\     1\% \\     1\% \\     1\% \\     1\% \\     1\% \\     1\% \\     1\% \\     1\% \\     1\% \\     1\% \\     1\% \\     1\% \\     1\% \\     1\% \\     1\% \\     1\% \\     1\% \\     1\% \\     1\% \\     1\% \\     1\% \\     1\% \\     1\% \\     1\% \\     1\% \\     1\% \\     1\% \\     1\% \\     1\% \\     1\% \\     1\% \\     1\% \\     1\% \\     1\% \\     1\% \\     1\% \\     1\% \\     1\% \\     1\% \\     1\% \\     1\% \\     1\% \\     1\% \\     1\% \\     1\% \\     1\% \\     1\% \\     1\% \\     1\% \\     1\% \\     1\% \\     1\% \\     1\% \\     1\% \\     1\% \\     1\% \\     1\% \\     1\% \\     1\% \\     1\% \\     1\% \\     1\% \\     1\% \\     1\% \\     1\% \\     1\% \\     1\% \\     1\% \\     1\% \\     1\% \\     1\% \\     1\% \\     1\% \\     1\% \\     1\% \\     1\% \\     1\% \\     1\% \\     1\% \\     1\% \\     1\% \\     1\% \\     1\% \\     1\% \\     1\% \\     1\% \\     1\% \\     1\% \\     1\% \\     1\% \\     1\% \\     1\% \\     1\% \\     1\% \\   $	Germany Belgium France Luxembourg Netherlands Italy Spain Sweden Austria Estonia Latvia Lithuania Slovenia Portugal Croatia Czech Rep. Finland Greece Ireland Malta Romania Slovakia	Share of votes for country
			Top % 10+ % 5-9 % 1-4 %
Preferences Influence Partners Policies		ed results. 0% sha r.eu <b>/eucoalit</b>	









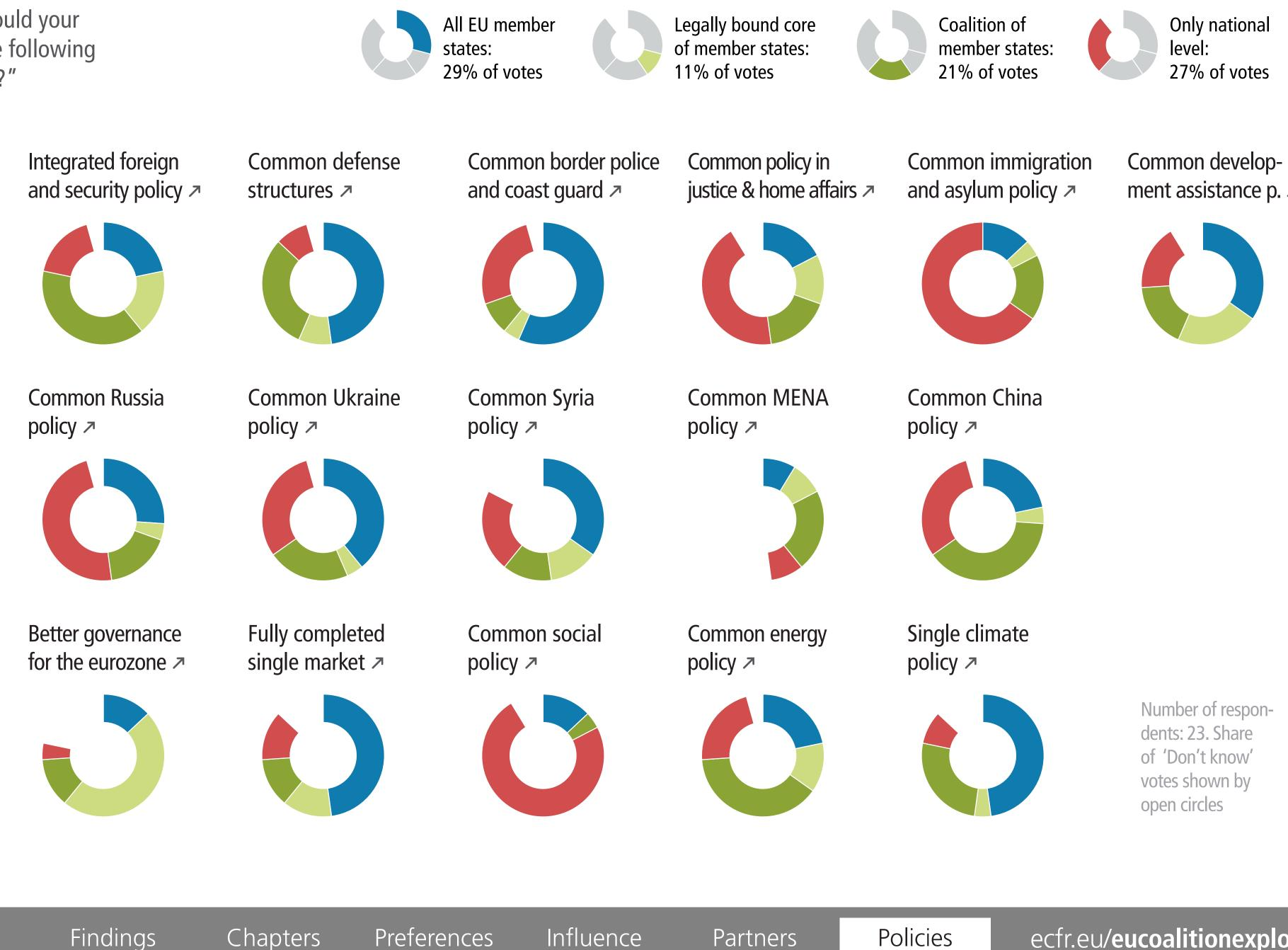
### Preferred Actor Level Votes by Hungary

#### "What actor level would your country prefer for the following list of policy projects?"

Countries	Policies
EU	Affluent Seven
Big Six	Southern Seven
Founding Six	Visegrád Four
Austria	Italy
Belgium	Latvia
Bulgaria	Lithuania
Croatia	Luxembourg
Cyprus	Malta
Czech Rep.	Netherlands
Denmark	Poland
Estonia	Portugal
Finland	Romania
France	Slovakia
Germany	Slovenia
Greece	Spain
Hungary	Sweden
Ireland	UK

**Policies Overview** Commitment to Deeper Integration Importance of Coalitions Preferred Actor Level


Preferred Actor Level (Public View)

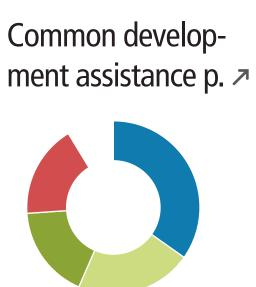


Design

Findings











# **Preferred Actor Level (Public View)** Votes by Hungary

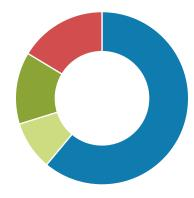
"What actor level would your country prefer for the following list of policy projects?"

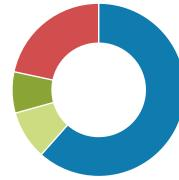
Countries	Policies
EU	Affluent Seven
Big Six	Southern Seven
Founding Six	Visegrád Four
Austria	Italy
Belgium	Latvia
Bulgaria	Lithuania
Croatia	Luxembourg
Cyprus	Malta
Czech Rep.	Netherlands
Denmark	Poland
Estonia	Portugal
Finland	Romania
France	Slovakia
Germany	Slovenia
Greece	Spain
Hungary	Sweden
Ireland	UK

**Policies Overview** Commitment to Deeper Integration Importance of Coalitions **Preferred Actor Level** Preferred Actor Level (Public View)



Better governance for the eurozone  $\nearrow$ 





Fully completed single market

Design

Findings

Chapters

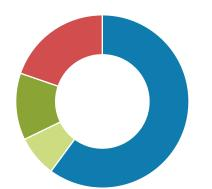
All EU member states: 62% of votes

Legally bound core of member states: 7% of votes

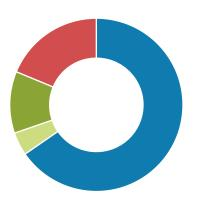
Coalition of member states: 13% of votes

Only national level: 19% of votes

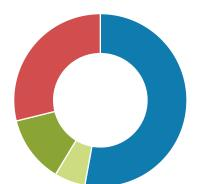
Common border police and coast guard **>** 



Common Syria policy **>** 



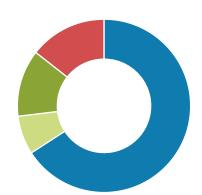
Common social policy *↗* 



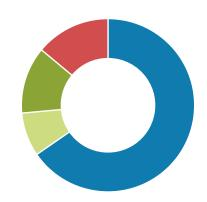




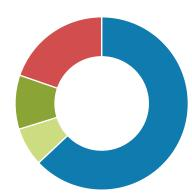
**Common MENA** policy 🗷



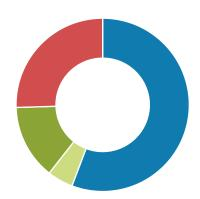
Common energy policy 🗷



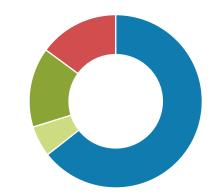
Common immigration and asylum policy *¬* 



**Common China** policy 🗷



Single climate policy **7** 



Number of respondents: 208

#### Preferences

Influence

Partners

Policies

ecfr.eu/eucoalitionexplorer

